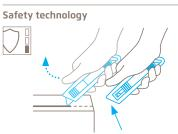
martor

TECHNICAL DATA SHEET

SECUNORM PROFI25 MDP NO. 120700



Automatic blade retraction – a high degree of safety

The automatic blade retraction of the SECUNORM PROFI25 MDP guarantees a high degree of safety from cut injuries. As soon as you have started to cut, take your thumb off the slider. The blade can thus withdraw back into the handle immediately after leaving the material being cut.



ROBUST SAFETY KNIFE WITH AN EXTENDED BLADE LENGTH OF 25 MM AND AUTOMATIC BLADE RETRACTION.

Order No. 120700.02

Professional in every respect. Metal detectable.

Our SECUNORM PROFI25 MDP is aptly named. "PROFI" because this cutter really does behave professionally. Whatever the situation, whatever the cutting material. The "25" is in reference to its impressive blade extension of 25 mm, with which even 3-ply cardboard can be cut. And finally, the "MDP" tag means that all plastic parts of this cutter can be detected by a metal detector.

Can be metal detected

While working, a cutting tool - or parts of it - can sometimes get lost. But only for a short while. Because the plastic, that can be detected by a metal detector ensures that you find it again fast.

No paint.

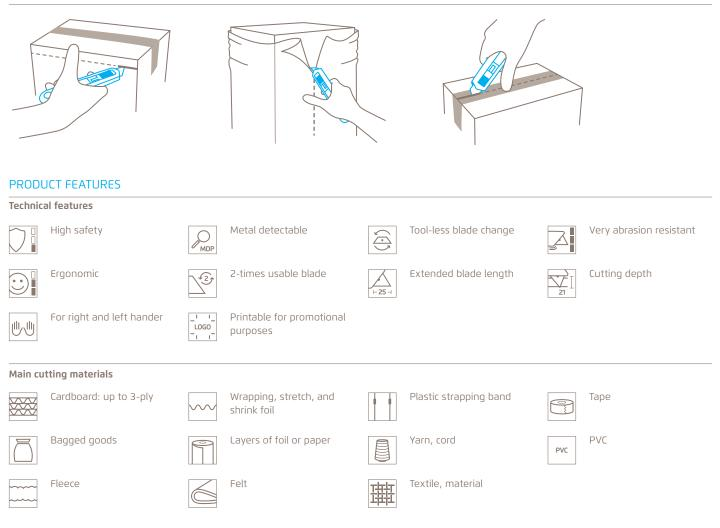
You would like to avoid risks in your job, wherever possible? That's understandable. An unpainted handle minimises the risk of contamination of the production process.

Robust handle

The plastic insert of the SECUNORM PROFI25 is in an aluminium handle. With its robust design, it is predestined for high cutting frequencies and a long life.

2-cutting edge blades

Before you have to change the quality blade, you can turn it around once. This doubles the usage time of the blade - and reduces the energy you use up. Because your product cuts like new again.

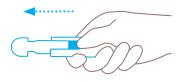


Installed blade

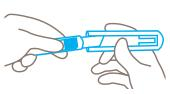


NO. 199 0.63 mm, deep-edged, stainless

BLADE CHANGE



Use the slider to push the plastic insert back and out of the handle. Don't pull the insert while holding onto the slider. Reverse or replace the blade and reinstall the plastic insert. Make sure you position the new or turned blade exactly over the locating lugs.



Attention: Never hold your hand in front of the blade exit while inserting the blade.



For use by left-handers: Turn the blade through 180 degs.

SERVICES OFFERED

Safety poster



Technical data sheet

Consulting service

PRODUCT AND PACKAGING DETAILS

Order No.	NO. 120700.02
Knife size (L x W x H)	143 x 17 x 31 mm
Weight knife	84.5 g
Basic material	Aluminium
Extended blade length	25 mm
Cutting depth	21 mm

Packaging unit	1 in single unit box
Size Single unit box	144 x 22 x 38 mm
Weight single unit box	99.3 g
EAN Code single unit box	4002632920431
Quantity in outer pack	10 knives
Size outer pack	115 x 80 x 160 mm
Weight outer pack	1037.2 g
EAN Code outer pack	4002632971754
Customs tariff number	82119300

Date of issue	11.08.2011	Certificates and awards	
Certificate	GS certificate NO. S 60112078		
		TEVENaplased	

SECURITY ADVICE

To ensure that you use your new MARTOR knife safely and most eff ectively, please read and note the following user-instructions. Please keep the written guide in a safe place so that you can access it at any time.

1. General application instructions: Please use the product carefully for cutting work only and not for any purposes other than those that are intended. Please take the correct handling and the proper use of the knives into account in this regard.

2. Special application instructions to avoid the danger of injuries: Only use knives that are in perfect condition and have sharp, clean and undamaged blades. employ the utmost care when handling the knives.

CAUTION: The blade is sharp and can result in serious and deep cuts. Therefore, never reach into the blade! To reduce the danger of injuries, hold the hand that is being used to restrain and stabilise the cutting base in such a manner that the restraining hand or even other body parts are not endangered in the event that the knife slips.

3. Replacement of spare parts: Replace any blades that be-

come dull at the right time! Use only the replacement blades available at MARTOR for this purpose. Dispose of old blades in a proper fashion. They should not be placed in a waste paper bin, as this poses a considerable danger of injuries. Never perform any repairs yourself. If the knife displays signs of aging or other wear, e.g. function problems when changing the blade or in the handling of the blade pushers, then it must be rejected and replaced with a new one. Any modifications or manipulations to the product are prohibited, as they impair the product safety. CAUTION: There is an extremely high danger of injuries here!

4. Non-use of the knife: Always secure the blade in such a way that injuries due to cuts are excluded. Store the knife in a secure place.

5. Care instructions: Always keep the knife clean and do not expose it to unnecessary humidity to safeguard a long service life.

CAUTION: No liability will be assumed for consequential losses. Subject to technical changes and errors! This knife does not belong in the hands of children!

BELT HOLSTER S WITH CLIP NO. 9920		What do you do with your cutting tools when you are not actually using them? The MARTOR BELT HOLSTER S is a ro- bust holder that allows you to carry all compact MARTOR cutters as well as our safey scissors at all times. In addition, the compartments are designed to allow you to load differ- ent tools: for example you can also carry a pen or a pack of blades. The MARTOR BELT HOLSTER is the ideal place to stow your tools safely when moving from A to B - and have them at hand, as soon as they are required.
HOLSTER SMALL NO. 9842		This blue plastic HOLSTER is just like the black version, only smaller. Use it to safely store and transport SECUNORM cut- ters MULTISAFE, MULTISET, PROFI, PROFI LIGHT, PROFI25 and PROFI40. With this holster on your hip, your cutter will always be within grasping range.
USED BLADE CONTAINER NO. 9810	 The second second	You can fill the USED BLADE CONTAINER with the content of your SAFEBOX. Or directly with your used blades. When the box is full, turn the lid until it shuts. Now the box cannot be reopened. The next step is to safely and completely dispose of the filled USED BLADE CONTAINER.
WALL MOUNT BRACKET USED BLADE CONTAINER NO. 9845		Include it in your order now! With this mounting bracket you can fix your USED BLADE CONTAINER to a central location. Use the clamp and screws and nuts supplied with the pro- duct to attach it to either a pipe or a rod.
SAFEBOX NO. 108000	estébor	The SAFEBOX is large enough to store a large number of used blades safely. And at the same time, it is compact enough to carry with you. The two slits are not only used for filling, but also to "shorten" your snap-off blades. When your SAFEBOX is full, empty it into your USED BLADE CONTAINER.
ACRYLIC TEST CARD SET NO. 9900	METAL DETECTABLE PLASTIC Test Sample Weight B 5 mm Martor K6 + Heider Hof 60 + 42853 Solingen + Germany www.martor.com + Inflo@martor.de	You can check the sensitivity of your metal detector to MARTOR's MDP plastic by using our acrylic test cards. The MDP TEST CARD SET ACRYL consists of five cards. Each card houses a small MDP plastic ball, ranging in size from 2.5 to 8 mm in diameter. The acrylic cards are especially stable and durable.
BUSINESS CARD TEST CARD SET NO. 9910	Batts Tatts wicht diffwil Websase die nied open titte beaß METAL DETECTABLE PLASTIC Test Material Ø 5 mm Www.martor.com	There are five cards with different plastic balls in the MDP TEST CARD SET - between 2.5 mm and 8 mm in size. You can reli- ably test the effectiveness of your metal detectors using the "Visiting card". The difference between this and the acrylic card is that it is welded into a polythene bag and cannot be re-used so frequently.

MANUFACTURER

MARTOR KG | Heider Hof 60 | 42653 Solingen | Germany T +49 212 25805-0 | F +49 212 25805-55 | info@martor.de | www.martor.com